ElectroVoice | RE3-ACC-BC2 Two slot battery charger

RE3-ACC-BC2 Two slot battery charger



- 2-slot charger
- Charges RE3-HHT and RE3-BPT containing
 NiMH rechargeable cells
- 3-hour charging time



The BC2 is a 2-sided, 2-slot battery charging station for recharging optional NiMH rechargeable cells while in either the RE3-HHT or RE3-BPT transmitters.

Functions

Each side of the BC2 battery charging station contains slots and contacts for one RE3-HHT and one RE3-BPT transmitter. Only one transmitter can be placed in either side at one time. Any of these combinations will work:

- One RE3-HHT in left side, one RE3-HHT in right side.
- One RE3-BPT in left side, one RE3-BPT in right side.
- One RE3-HHT in left side, one RE3-BPT in right side.

• One RE3-BPT in left side, one RE3-HHT in right side. Never attempt to place two transmitters into either side at one time.

Warning



Charge only transmitters containing rechargeable Nickel Metal Hydride (NiMH) batteries.

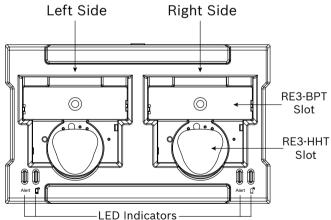
Charging any other types of rechargeable batteries or any non-rechargeable batteries (such as alkaline, lithium, zinc carbon, or zinc chloride) may cause batteries to leak, rupture or explode, resulting in personal injury and property damage.

Selecting rechargeable cells:

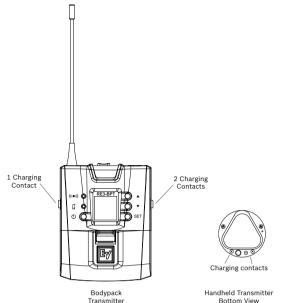
The BC2 shall only work using optional NiMH rechargeable cells. Choice of rechargeable cells is the user's option, however it is recommended that highquality 2000 mAh (or higher) cells are chosen for use with RE3 transmitters.

Installation/configuration notes

Product identification:



The BC2 contains two sides as shown; left and right. Each side contains a bodypack transmitter slot and a handheld transmitter slot. When properly seated into a slot, the transmitter's charging contacts will be in contact with the charger's pins.



Transmitter charging contact locations are as shown. A bodypack transmitter contains three contacts; one on the left side, and two on the right side. These must align with the single and dual contacts of the charger slot. The handheld transmitter contains three charging contacts located toward the tail end of the transmitter; one on the left side, and two on the right as shown. These must align with the single and dual contacts of the charger slot.

Seating transmitters into the charger:



Only one transmitter may be seated into either side at a time; one bodypack, or one handheld, but not both together.

Handheld transmitter: Making sure that only rechargeable cells as described are properly fitted into the transmitter battery chambers, gently insert the handheld transmitter into the slot as shown. The transmitter will rest on the charging contacts.

Bodypack transmitter: Making sure that only rechargeable cells as described are properly fitted into the transmitter battery chambers, insert the insert the bodypack transmitter as shown. Gently press down on the transmitter until it is firmly seated into the slot.

Using the charger:

1. Locate the power supply and attach the supplied AC wall outlet clip by sliding it into the power supply head. *Ensure the AC wall outlet clip is the appropriate one for your country's mains power.*

- 2. Plug the DC power lead end of the cable into the charger DC input jack.
- 3. Seat one or two transmitters into charger as described.
- 4. The charging process will begin. Charge time will vary. Charging four NiMH cells from completely empty to fully charged should take 3 hours.

LED indicators:

Charging:	Flashing green
Fully charged/standby:	Solid green
Fault:	Flashing red

Replacement parts

Order number	Description
ESP-EF01U362338	RE3 receiver power supply with AC clips

Parts included

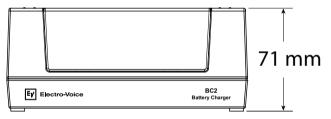
Quantity	Component
1	Battery charging station
1	External power supply
1	Safety booklet
1	Engineering datasheet
1	Warranty and product documentation information card

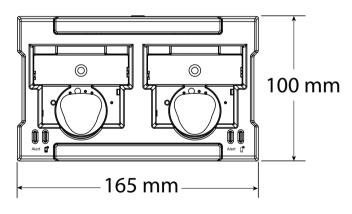
TX charging contacts identification:

Technical specifications

Input:	DC 12V, 1A
Slots:	2 per side
LED Indicators	
Fully charged/standby:	Solid green
Charging:	Flashing green
Fault:	Flashing red
Charging time:	3 hours (four 2000mAh NiMH rechargeable cells)
Power supply	
Input:	AC 100-240V, 0.5A
Output:	DC 12V, 1A
Color:	Black
Dimensions (length):	6.5" (165 mm)
Dimensions (width):	3.94" (100 mm)
Dimensions (depth):	2.8" (71 mm)
Net weight:	1lb 2 oz. (512 g)
Gross weight:	1lb 4.6 oz. (640 g)

Dimensions:





Licensing and certification declarations:

/	FCC Supplier's Declaration of Conformity 47 CFR, Section 2.1077 Compliance Information
	Product Identifier:
	Electro-Voice:
	RE3 Wireless Receiver, AASP Active Antenna Splitter, ALPA Active Log
	Periodic Antenna, RFAMP Antenna Booster, BC2 Battery Charger
	Responsible Party – U.S. Contact Information
	Bosch Security Systems, Inc.
	130 Perinton Parkway
	Fairport, NY 14450
	USA
	Tel: +1 (585) 223-4060
	FCC Compliance Statement
	This device complies with Part 15 of the FCC Rules. Operation is subject
	to the following two conditions: (1) This device may not be cause
	harmful interference, and (2) this device must accept any interference
	received, including interference that may cause undesired operation.
1	

IC: This Class B digital apparatus complies with Canadian ICES-003. Cet appareil numérique de la classe B est conforme à la norme NMB-003 du Canada. This device complies with Industry Canada licenseexempt RSS standard(s). Operation is subject to the following two conditions:

(1) This device may not cause interference, and(2) This device must accept any interference, including interference that may cause undesired operation of the device.

Le présent appareil est conforme aux CNR d'Industrie Canada applicables aux appareils radio exempts de licence. L'exploitation est autorisée aux deux conditions suivantes :

(1) l'appareil ne doit pas produire de brouillage, et
(2) l'utilisateur de l'appareil doit accepter tout
brouillage radioélectrique subi, même si le brouillage
est susceptible d'en compromettre le fonctionnement. **CE and EU:** The CE Declaration of Conformity can be
obtained and downloaded from: www.electrovoice.com
This Equipment is in compliance with CE requirements
and the following directives:

- 2011/65/EU RoHS Directive
- 2012/19/EU WEEE Directive
- 2014/53/EU RED Directive
- 2014/30/EU EMC Directive
- 2014/35/EU LVD Directive

AU and NZ: This device is in compliance with:

- AS/NZS 61000-3-3
- AS/NZS 61000-3-2
- AS/NZS 61000-6-1
- AS/NZS 61000-6-3

Ordering information

RE3-ACC-BC2 Two slot battery charger

Two slot battery charger for RE3-BPT and RE3-HHT transmitters, black Order number **RE3-ACC-BC2 | F.01U.353.089**

Represented by:

Germany: Bosch Sicherheitssysteme GmbH Robert-Bosch-Ring 5 85630 Grasbrunn Germany www.electrovoice.com

Bosch Security Systems, LLC 12000 Portland Avenue South Burnsville MN 55337 USA

© Bosch Security Systems2022 | Data subject to change without notice F.01U.364.159 | 202203111726 | V2 | March 11, 2022